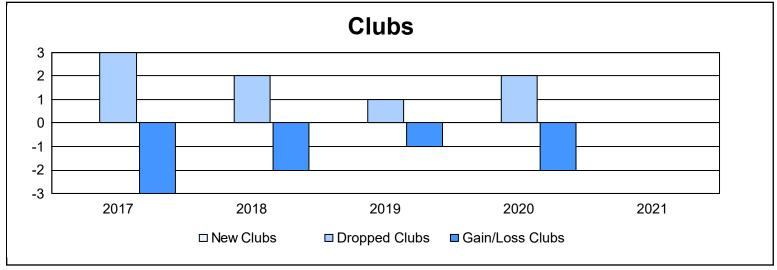
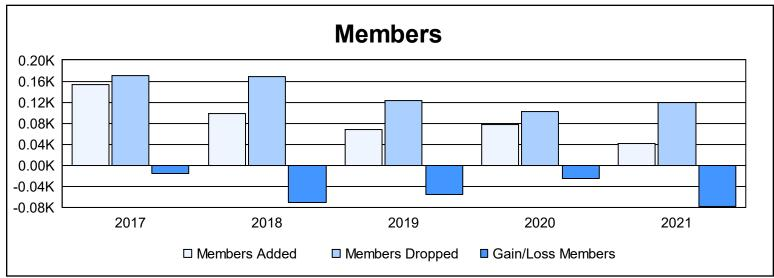
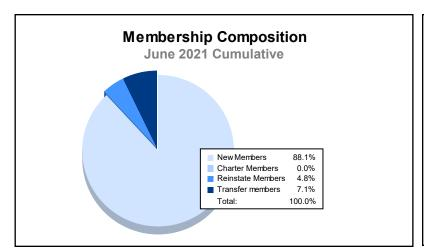
District 7 I

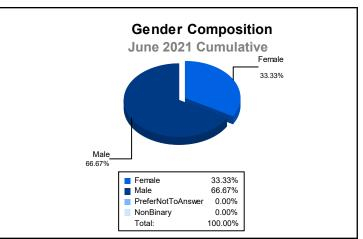
As of June 2021 Cumulative

Year	New Clubs	Dropped Clubs	Gain/ Loss Clubs	New Members	Charter Members	Reinstate Members	Transfer Members	Total Member Added	Total Members Dropped	Gain/ Loss Members
2016-2017	0	3	-3	130	1	10	13	154	170	-16
2017-2018	0	2	-2	83	1	2	12	98	169	-71
2018-2019	0	1	-1	61	0	5	2	68	123	-55
2019-2020	0	2	-2	71	2	2	3	78	103	-25
2020-2021	0	0	0	37	0	2	3	42	120	-78
Average	0	2	-2	76	1	4	7	88	137	-49









MBR0065 Page 2 of 2 5/10/2022 2:54:01AM